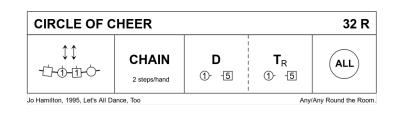
MkeSCD Summer's End Dance Party 2022

1 CIRCLE OF CHEER R32 · 1C

Jo Hamilton: Let's All Dance Too · Crib: E-cribs · Diagram: Keith Rose's Diagrams

Form large circle all facing in, W on R of M

- 1- All A&R ; A&R, finish facing P
- **9--** Grand Chain (pass 4 persons, 2 steps per hand)
- **17--** With 5th person (new P) dance BtoB ; turn New P RH and face in
- **25--** All circle round and back.



2 THE SCOTS BONNET J32 · 3/4L

RSCDS X 9 · Crib: E-cribs · Diagram: Keith Rose's Diagrams

- 1- 1c+2c R&L
- **9–** 1c down the middle and up and face out (1,2,3)
- 17– 1c casts off one, cross RH ; cast off one, lead up on opp. side to finish between 2c in line across, both M facing down and W up

THE SCOTS BONNET 8x32 J									
12 RL	$\stackrel{\rightarrow}{\leftarrow}$	1 X _R	2 1 3 2 1 3 2 1 3						
RSCDS B	ook 10.9			3C/4C longwise set					

25– 1c+2c BiL | 1W+2M & 2W+1M turn LH ½; BiL | continue LH turns, 1c crossing down and 2c dancing up (to 2,1,3)

3 BRUCE'S MEN S32 · 3/3L

Roy Goldring: The Scotia Suite of Scottish Country Dances · Crib: E-cribs · Diagram: Keith Rose's Diagrams

- 1– 1c+2c circle4 L and face down NHJ; dance between 3c and cast up to (2,1,3)
- 9- Diagonal R&L (1M down, 1W up) (3x,1,2x)
- 17- 1c ½ Fig8 round 1cnr (to 3x,1x,2x) ; All set | All Turn RH ½ and face up for

	Caerlaverock Castle			3x32 S
$ \begin{array}{c ccccccccccccccccccccccccccccccccccc$	②①2 3⑦3	3 1 2 (3 1 2	3x 1x 2x S T _{R¹₂}	3 1 2 A 1 to 2 3 1

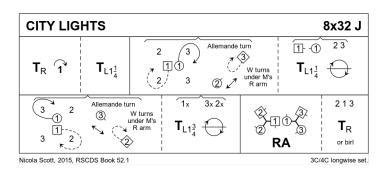
25– 3c+1c+2c Allemande, at end 1c cast off and 3c dance up to (2,3,1)

This dance is identical to the dance Caerlaverock Castle (Graded&Social 3)

4 CITY LIGHTS J32 · 3/4L

Nicola Scott: RSCDS LII 1 · Crib: E-cribs · Diagram: Keith Rose's Diagrams

- 1-- 1c turn RH | cast (2c up) ; turn LH 1¹/₄ to face 1cnrs (2, *1*,3)
- 9-- »Corners Pass And Allemande Turn R« on 1diag [same figure as Corners Pass And Turn, except that cnrs dance an Allemande Turn to the Right and 1c meet P in centre at end] ; all cnrs chase clw ½ while{4} 1c turn LH 1¼ to face 2cnrs[pos] (3x, 1,2x)



- **17--** Repeat [9-12] on 2diag ; repeat [13-16], 1c finish in centre Lsh to P facing opposite side (2, *1*,3)
- **25--** 1W+2c & 1M+3c RHA (to 2,1,3) ; all turn P RH (or birl) (2,1,3)

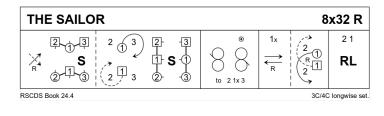
5 THE SAILOR R32 · 3/4L

RSCDS XXIV 4 · Crib: E-cribs · Diagram: Keith Rose's Diagrams

- 1- 1c cross down RH (2c up) to 2plx and BiL with cnrs ; 1c cast R into lines across | all set
- **9–** All Reels3 across,Rsh to 1cnr, finishing (2,1x,3)
- **17–** 1c lead down | lead to the top ; cross and cast to (2,1,3)
- 25– 2c+1c R&L.

Note: [3-4] is NOT in DTr position.

PROGRAMME ITEM – Interval



6 JIG TO THE MUSIC $J32 \cdot 3/3L$

Doris Young and dancers of Airyhall class of RSCDS Aberdeen Branch: A Second Book of Graded Scottish Country Dances · Crib: E-cribs · Diagram: Keith Rose's Diagrams

- 1– 1c+2c+3c A&R ; dance BtoB
- 9– 1c+2c+3c Turn RH ; turn LH
- **17–** 1c slip down | up ; cast off two (2c+3c up on [23-24])
- 25– 2c+3c+1c Circle6 and back

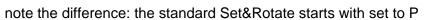
JIG TO	3x32 J							
123	ALL	ALL	ALL	_	 	231		
\$	D	T _R	TL	$\begin{bmatrix} 1\\ 0\\ 1 \end{bmatrix} \rightleftharpoons$	2	6		
Doris Young & the Airyhall class, RSCDS Graded Book 2.7 3C								

7 THE WESTMINSTER REEL

R32 · 2/4L

Jeremy Hill: RSCDS XLV 1 · Crib: E-cribs · Diagram: Keith Rose's Diagrams

- 1- 1M+2W turn RH to places ; 1W+2M turn RH 1½ to face P for
- **9–** 1c+2c Rsh diagonal Reel4, all ending in own places
- 17- 1c+2c Set&Rotate (set diagonally | cast 1 place clw ; change RH with P | chase 1 place clw)
- 25– 2c+1c R&L



8 LADY MCGOWAN'S DREAM S32 · 2/4L

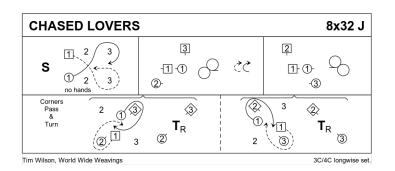
Harry C Ways: Bicentennial Book plus Seven SCD · Crib: E-cribs

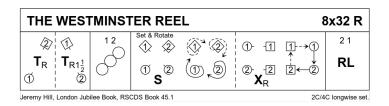
- 1- 1c+2c circle4 L ; turn BH twice
- 9-12 1c cross RH | 1c+2c change LH on side (2,1x)
- **13-16** both W chase cclw ½, passing P Lsh **while** M wait | advance diagonally {1} turn away L and dance back facing out (P is on same sideline)
 - 17- L-Chain, end in promhold with P
 - 25– 1c+2c Tournée

9 CHASED LOVERS J32 · 3/4L

Tim Wilson: World Wide Weavings · Crib: E-cribs · Diagram: Keith Rose's Diagrams

- 1-- 1c set | cross down no hands (2c up) ; cast behind 3c and up the midline, W in front of P
- 9-- 2M + 1W (1M following) + 3W Lsh diag Reel3, at end 1c pivot R to face down.
 1M in front
- **17--** 2W+1M (1W following) +3M Rsh Diag. Reel3, 1c finish facing 1cnr
- **25--** 1c+1cnrs Cnrs Pass and Turn, pass Rsh ; 1c+2cnrs Cnrs Pass and Turn, 1c crossing to (2,1,3)





10 THE REEL OF THE ROYAL SCOTS R32 · 3/4L

Roy Goldring: The Leaflet Dances with Music · Crib: E-cribs · Diagram: Keith Rose's Diagrams

- 1— 1W+2W (1M+2M) turn LH (RH) ½, finishing 1c BtoB in 2pl | All set as in DTr ; 1W+3W (1M+3M) turn RH (LH) ½ | 2c+3c+1c set as in DTr
- 9- 1c followed by 3c dance up between 2c, cast off ; dance NHJ down through 3pl, cast up to face 1cnrs, 3c looping into 3pl
- **17–** 1c turn 1cnrs RH, pass Rsh (cnrs dance for {4}) ; turn 2cnrs RH (same), and cross Rsh to (2,1,3)
- **25–** All circle6 and back

